



Sistema di raccolta dei rifiuti urbani in Friuli Venezia Giulia Urban waste collection system in Friuli Venezia Giulia



Osservatorio dei Rifiuti dei materiali, dei materiali e dei sottoprodotti





Urban Waste in FVG

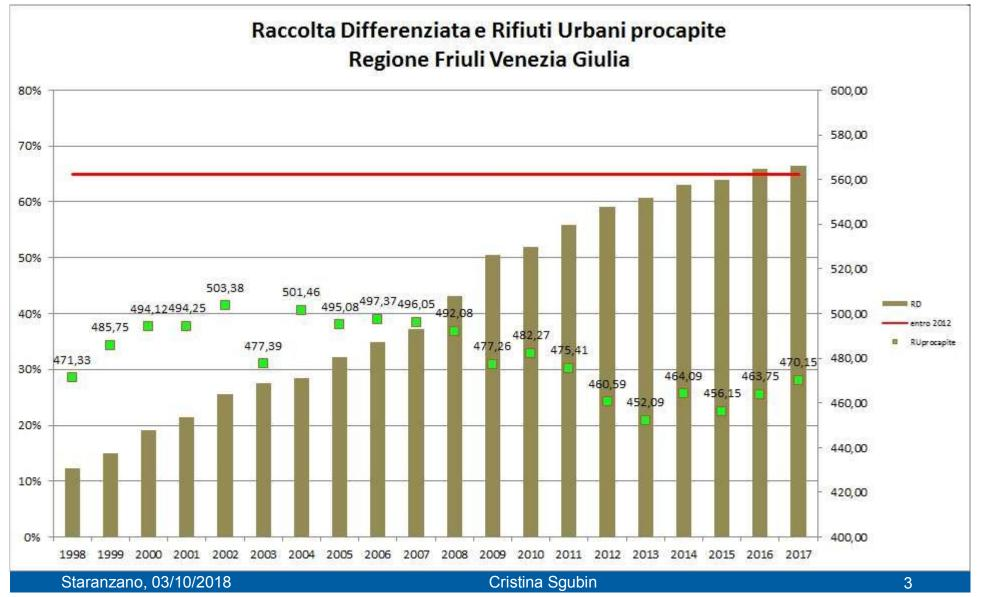
In 2017, 571.488,79 tons were produced of urban waste. Urban waste production is increasing (1.1% compared to 2016).

The Region consolidates separate waste collection at 66.38% (plus 0.74% compared to 2016).







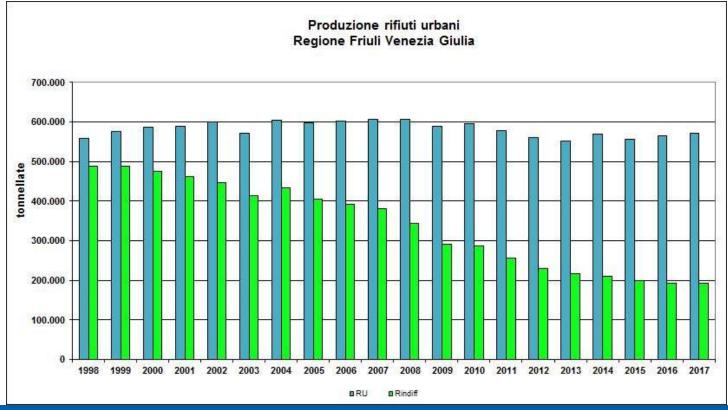






Urban Waste in FVG

The undifferentiated waste maintains the decreasing trend (-0.25%).

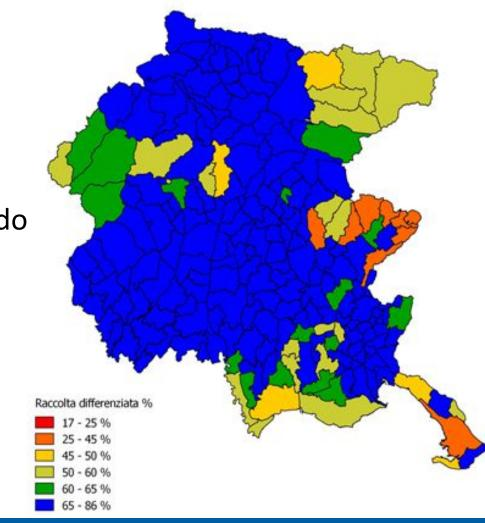


Cristina Sgubin





RU raccolta differenziata (%) - 2017

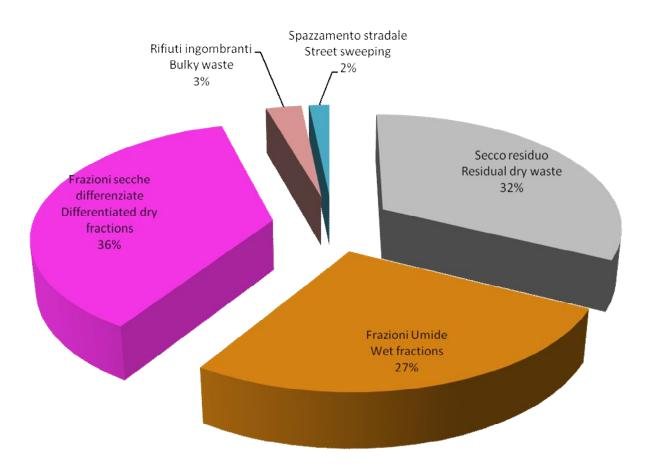


23,6 % of the municipalities do not reach the separate collection target required by law





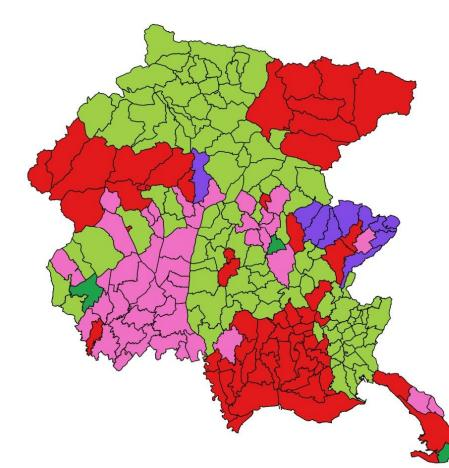
Urban Waste Composition







SISTEMI DI RACCOLTA - 2017



SISTEMI DI RACCOLTA

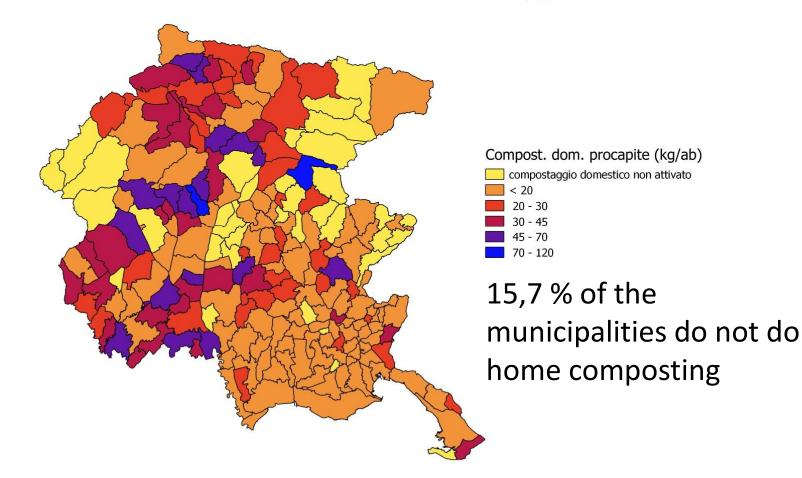
DS = Secco / Umido porta a porta spinto
SUD = Secco / Umido porta a porta
SUM = Secco / Umido misto
SUS = Secco / Umido stradale
I = Indifferenziato

4,6% of the municipalities do not collect the wet fractions separately



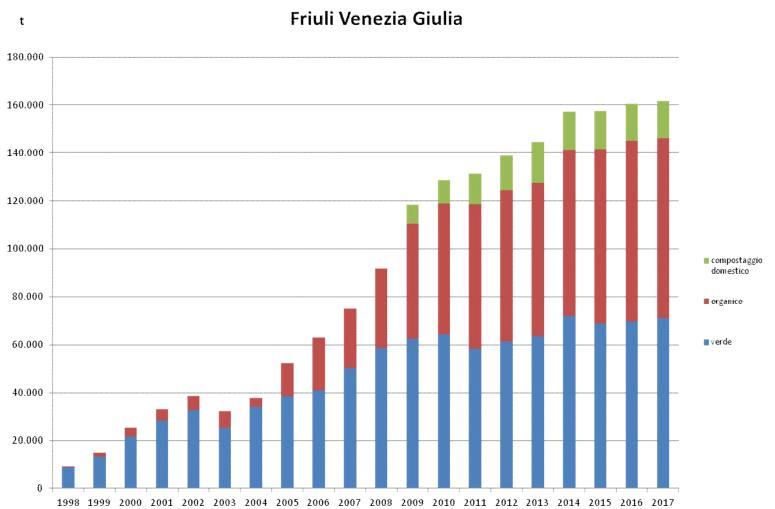


COMPOSTAGGIO DOMESTICO PROCAPITE (kg/ab) - 2017









Wet Fraction

Cristina Sgubin





Wet fractions in residual dry waste

Since 2014, ARPA FVG carries out product analyzes on the residual dry waste and on the differentiated collections.



The organic watse is present in percentages of till 30%.

These values are strongly conditioned by the collection methods applied.

In the door-to-door collection, organic waste values fall below 10%.

Staranzano, 03/10/2018





Merchandise analysis of organic waste

During 2018, ARPA FVG carried out 14 merchandise analyzes of organic waste. All municipalities involved apply the door-to-door waste collection.

	Organico	Frazione estranea
Gestore A (UD)	89,36	7,65
Gestore B (UD)	89,58	8,20
Gestore C (PN)	80,20	14,00
Totale	88,11	8,71





Composition of not-compliant fraction flaconi, bottiglie, .vasetti yogurt / metalli non ferrosi / bottles not-ferrous metals metalli ferrosi / 5% 3% ferrous metals_ 3% altro / others plastica rigida / rigid 20% plastic 11% legno / woods carta / paper 6% 17% sacchetti, film / bags





Community composting

Article 183 paragraph qq bis of Legislative Decree 152 defines community composting as *«composting carried out collectively by several domestic and non-domestic users of the organic fraction of urban waste, produced by the same for the purpose of using the compost produced by the contributing users".*

On 29/12/2016 the Ministerial Decree no. 266 on the operational criteria and the simplified authorization procedures for the community composting of organic waste has been issue.





Ministerial Decree no. 266

The Decree specifies that the machinery must be placed max within 1 km from the contributing users.

The composting product is used *in land available* to the conferring users even if not located near the equipment.

It will be necessary to clarify whether the land available must belong to the contributing users.